Technical Information

Page 1 of 3

Part No.: 7100.B530.MK

Wolfgang Warmbier
Systeme gegen Elektrostatik

♦ Untere Gießwiesen 21 ♦ 78247 Hilzingen ♦ Tel.: +49-7731-86880 ♦ Fax: +49-7731-868830

Metriso B530 Basic

(Part No.: 7100.B530.MK)

- Suitable for resistance to ground and point-to-point resistance measurements according to IEC 61340-4-1 Ed. 2.0 and IEC 61340-2-3
- Suitable for measuring the electrical resistance of footwear and flooring in combination with a person according to IEC 61340-4-5.
- Low ohmic measurement range 1Ω $10k\Omega$ to measure the resistance of grounded objects
- Digital and analog display with bar graph or pointer
- Optical Indicator LED red and green for voltage measuring range
- Optical Indicator LED red for Test/Measuring
- Includes two Probes Model 870 according to IEC 61340-4-1 Ed. 2.0 / IEC 61340-2-3 extension and a handheld probe according to IEC 61340-4-5





Technical Information

Page 2 of 3

Part No.: 7100.B530.MK



♦ Untere Gießwiesen 21 ♦ 78247 Hilzingen ♦ Tel.: +49-7731-86880 ♦ Fax: +49-7731-868830

Technical data:

 $\begin{array}{ll} \text{Test voltage:} & \text{DC 10V, 100V, 500V} \\ \text{Test range Resistance:} & 1 \, \Omega \text{ bis 199 G} \Omega \\ \text{Operation:} & \text{Battery operated} \\ \text{Probe:} & 2 \, x \, \text{Model 870} \end{array}$

1 x Handheld probe Model 45 1 x Extension for Probe 870

Size: 225 x 130 x 140 mm (WxHxD)

Weight (complete KIT): 9 kg

Supplied with:

- Digital high resistance tester Metriso B530
- Connecting cables
- User's manual in German / English
- 2 probes Model 870 according to IEC 61340-4-1/2-3
- 1 handheld probe Model 45 according to IEC 61340-4-5
- 1 extension for Probe 870
- · Conductive carrying case

Technical specifications

Meas. Qty.		U	4 2	Range	Measuring Range	Reso- lution	Intrinsic Uncertainty ¹	Measuring Uncertainty	Overload Capacity
	6			10 kΩ	1,0 kΩ 9,99 kΩ	0,01 k	±(5% rdg. + 10 d)	±(7% rdg. + 10 d)	
Resd	10 V			100 kΩ	10,0 kΩ 99,9 kΩ	0,1 k	±(5% rdg. + 3 d) ⁵	±(7% rdg. + 3 d)	500 V AC/DC TRMS
	_			$1~\mathrm{M}\Omega^{4}$	100 kΩ 999 kΩ	1 k	±(5% rdg. + 3 d)	±(7% rdg. + 3 d)	
				10 MΩ	1,00 ΜΩ 9,99 ΜΩ	10 k	±(5% rdg. + 3 d)	±(7% rdg. + 3 d)	
			500 V	100 MΩ	10,0 MΩ 99,9 MΩ	100 k	±(5% rdg. + 3 d)	±(7% rdg. + 3 d)	
		100 V 3	3	1 GΩ	100 MΩ 999 MΩ	1 M	±(5% rdg. + 3 d)	±(7% rdg. + 3 d)	
				10 GΩ	1,00 GΩ 9,99 GΩ	10 M	±(5% rdg. + 3 d)	±(10% rdg. + 3 d)	
				100 GΩ	10,0 GΩ 99,9 GΩ	100 M	±(8% rdg. + 3 d)	±(10% rdg. + 3 d)	
				200 GΩ	100 GΩ 199 GΩ	1 G	±(15% rdg. + 5 d)	±(25% rdg. + 20 d)	
U				100 V	10,0 V 99,9 V	0,1 V	±(2,5% rdg. + 3 d)	±(5% rdg. + 3 d)	500 V AC/DC TRMS
AC/DC				500 V	100 V 499 V	1 V	±(2,5% lug. + 3 u)	±(5% fug. + 3 u)	500 V AC/DC TRIVIS
	D:			100 Ω	1,0 99,9 Ω	0,1 Ω	±(2,5% rdg. + 3 d)	±(5% rdg. + 3 d)	500 V AC/DC TRMS
R	DI		ange as of Ω	1 kΩ	100 999 Ω	1Ω			
	01,032			10 kΩ	1,00 9,99 kΩ	10 Ω			

- ► 1 year limited warranty
- ► Recommended calibration interval: 2 years

Technical Information

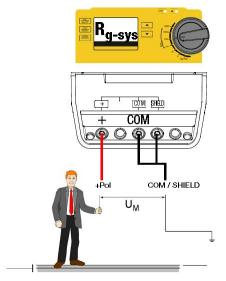
Page 3 of 3

Part No.: 7100.B530.MK

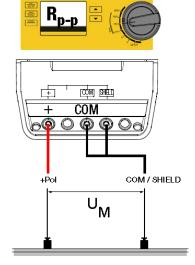


♦ Untere Gießwiesen 21 ♦ 78247 Hilzingen ♦ Tel.: +49-7731-86880 ♦ Fax: +49-7731-868830

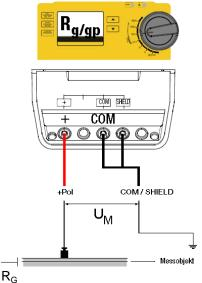
Possible measurements with the Metriso B530 Test-Kit



R_{G system} Resistance of person / ESD shoes / flooring to ground



R_{P-P}
Point to Point Resistance



Resistance to ground or groundable point

Optional:

Part No.: 7100.TF530 Digital Thermo-Hygrometer



Part No.: 7100.2000.TR50 50m Cable reel with unroll handle for floor measurement

